
Sampler Catalog of Succeeding at the Piano® & The All-In-One Approach

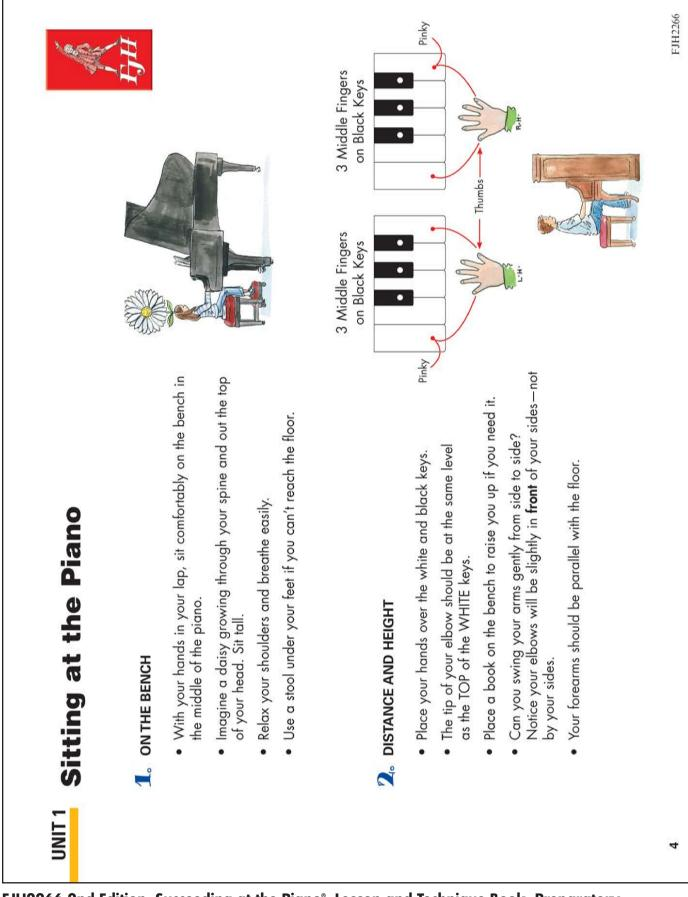
by Dr. Helen Marlais

Succeeding at the Piano (SATP) Sampler Catalog: Preparatory, 1A The All-In-One Approach to Succeeding at the Piano[®] (AIO) Sampler Catalog: 1B, 2A

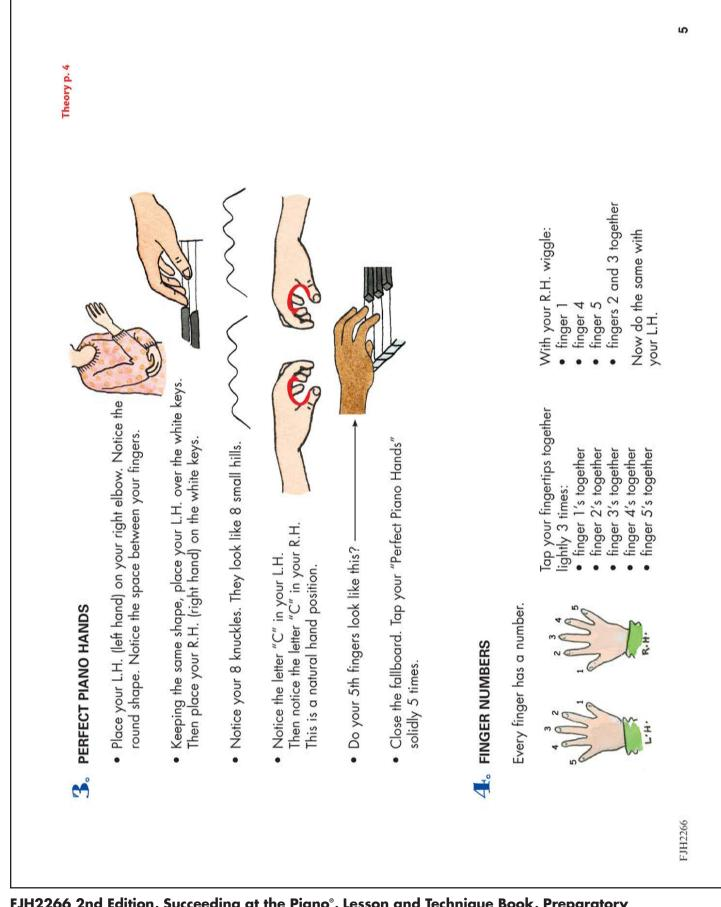


2525 Davie Road, Suite 360 • Fort Lauderdale, Florida 33317-7424 PHONE: 954-382-6061 • FAX: 954-382-3073 • EMAIL: fjhinfo@fjhmusic.com • WEBSITE: www.fjhmusic.com

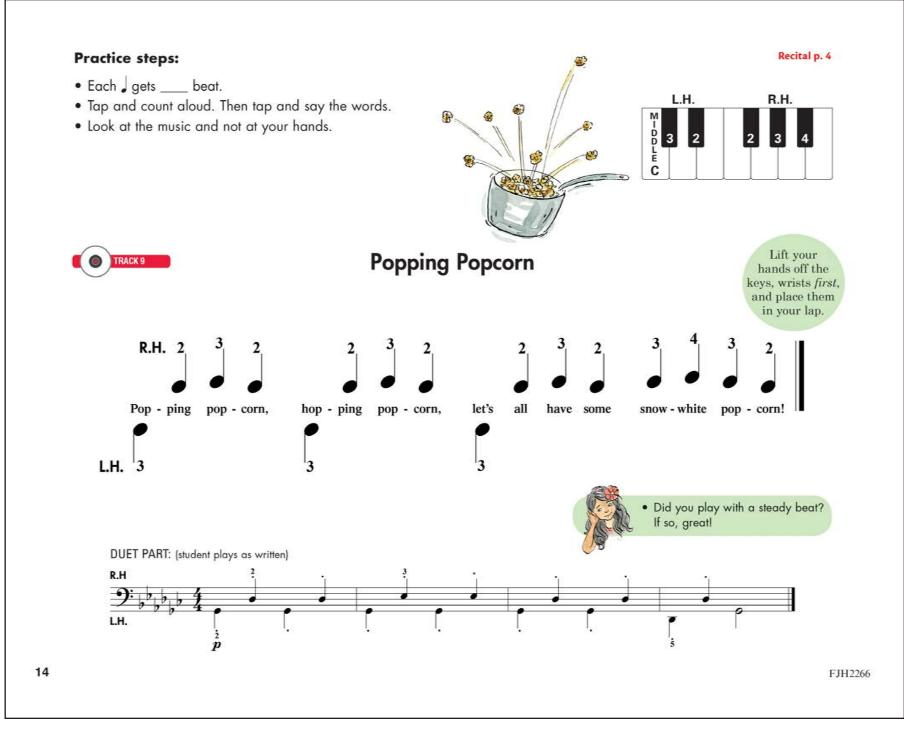
Frank J. Hackinson



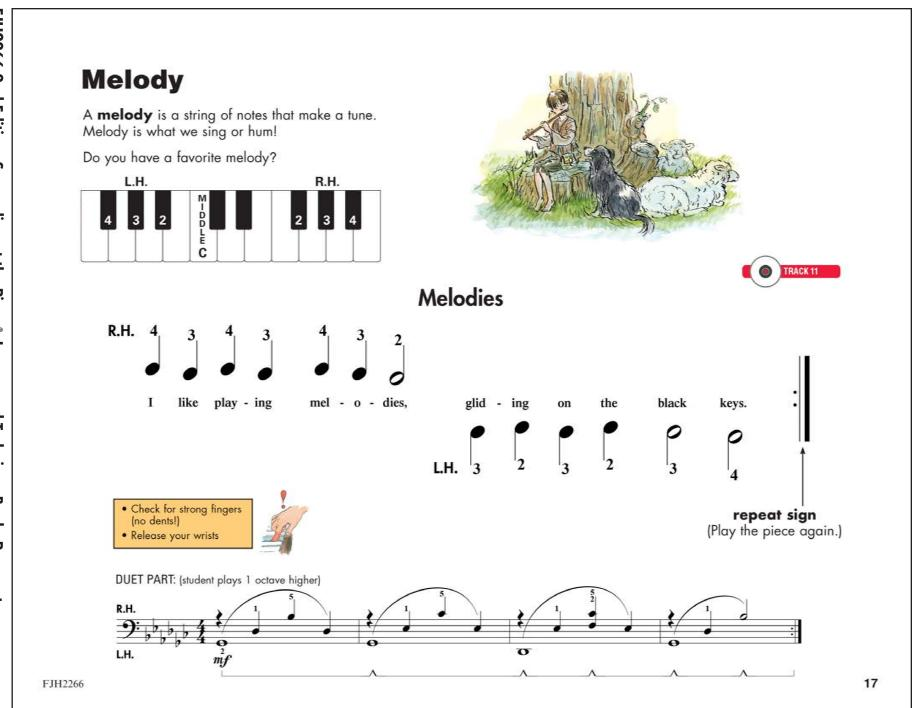
FJH2266 2nd Edition, Succeeding at the Piano[®], Lesson and Technique Book, Preparatory Sitting at the Piano – page 4




FJH2266 2nd Edition, Succeeding at the Piano[®], Lesson and Technique Book, Preparatory Sitting at the Piano – page 5



(4)

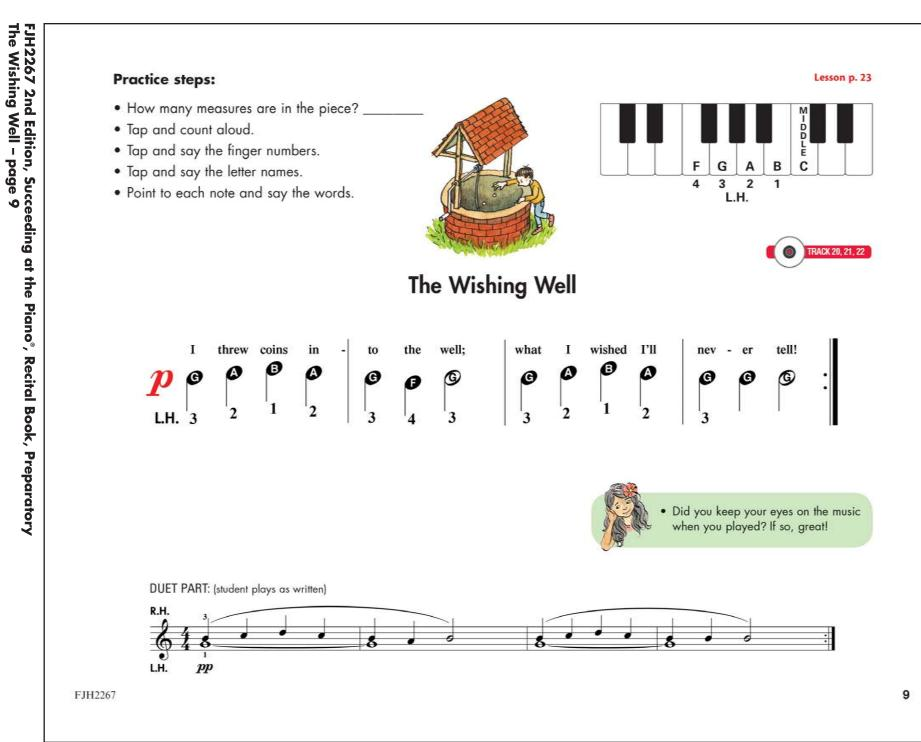


(5)

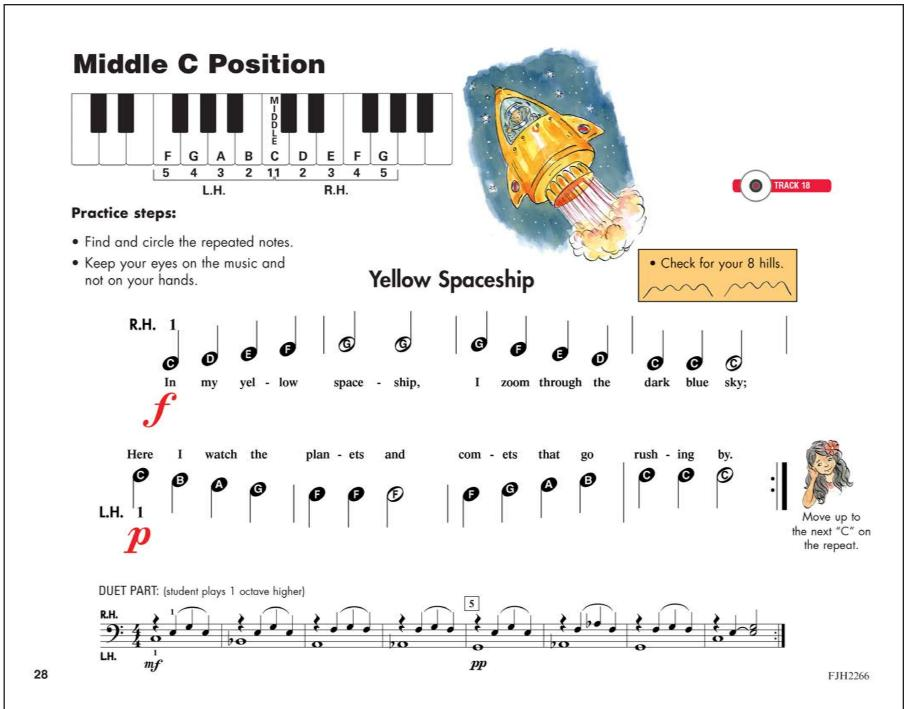


FJH2268 2nd Edition, Succeeding at the Piano°, Theory and Activity Book, Preparatory The White Keys – page 9

(6)




(7)




FJH2266 2nd Edition, Succeeding at the Piano[®], Lesson and Technique Book, Preparatory Yellow Spaceship – page 28

(8)

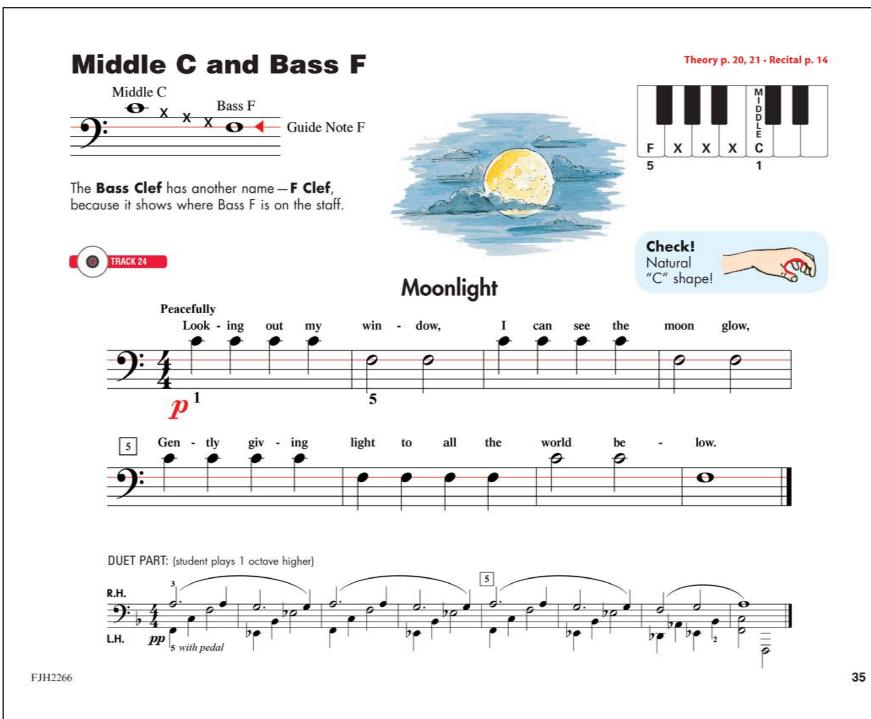


(9)



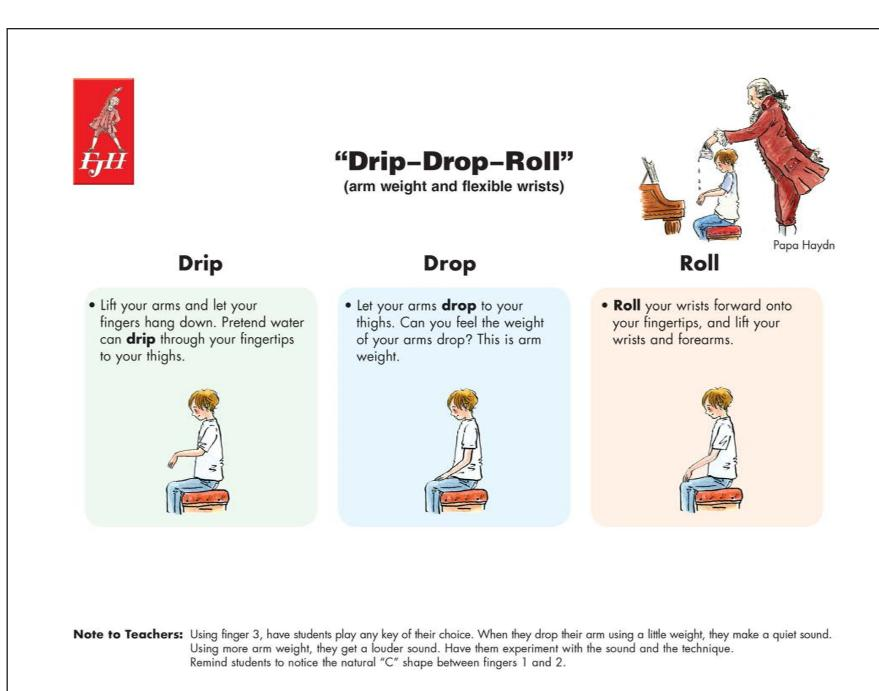
FJH2266 2nd Edition, Succeeding at the Piano[®], Lesson and Technique Book, Preparatory Guide notes - A Rainbow – page 34

(10)



FJH2266 2nd Edition, Succeeding at the Piano[®], Lesson and Technique Book, Preparatory Guide notes - Moonlight – page 35

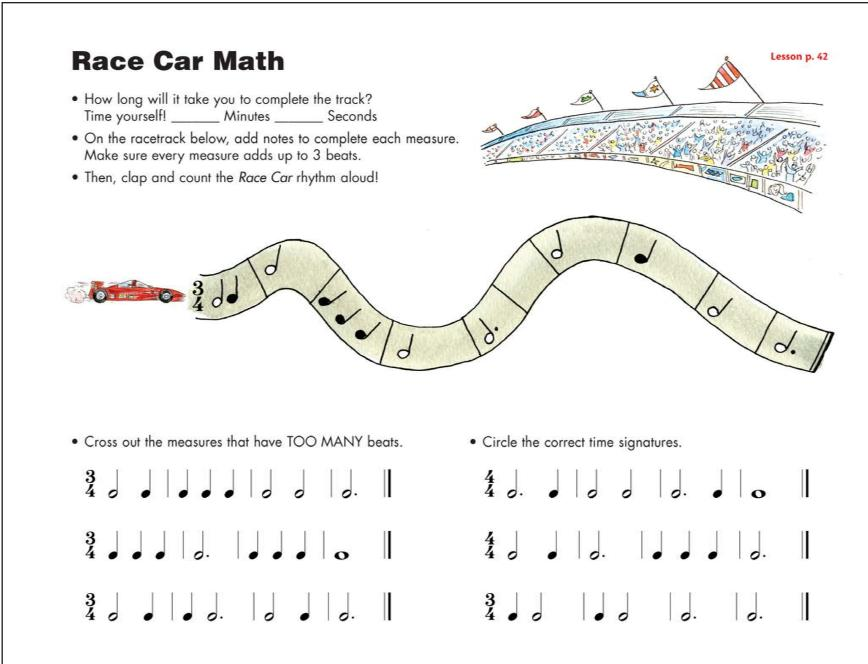
(11)



(12)

36

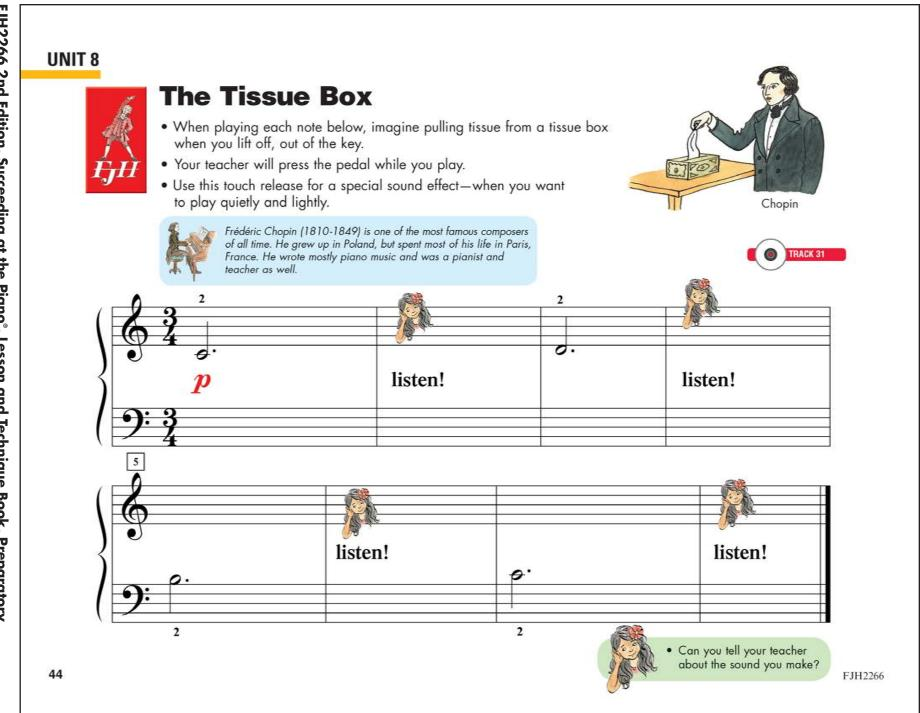
FJH2266



FJH2268

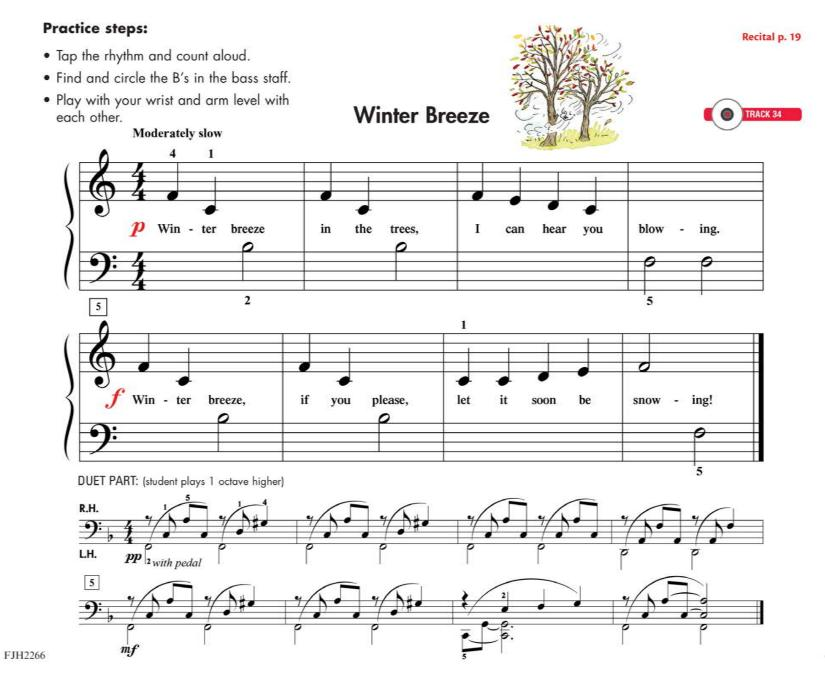
(13)

FJH2268 2nd Edition, Succeeding at the Piano°, Theory and Activity Book, Preparatory Race Car Math – page 25



FJH2266 2nd Edition, Succeeding at the Piano[®], Lesson and Technique Book, Preparatory The Tissue Box – page 44

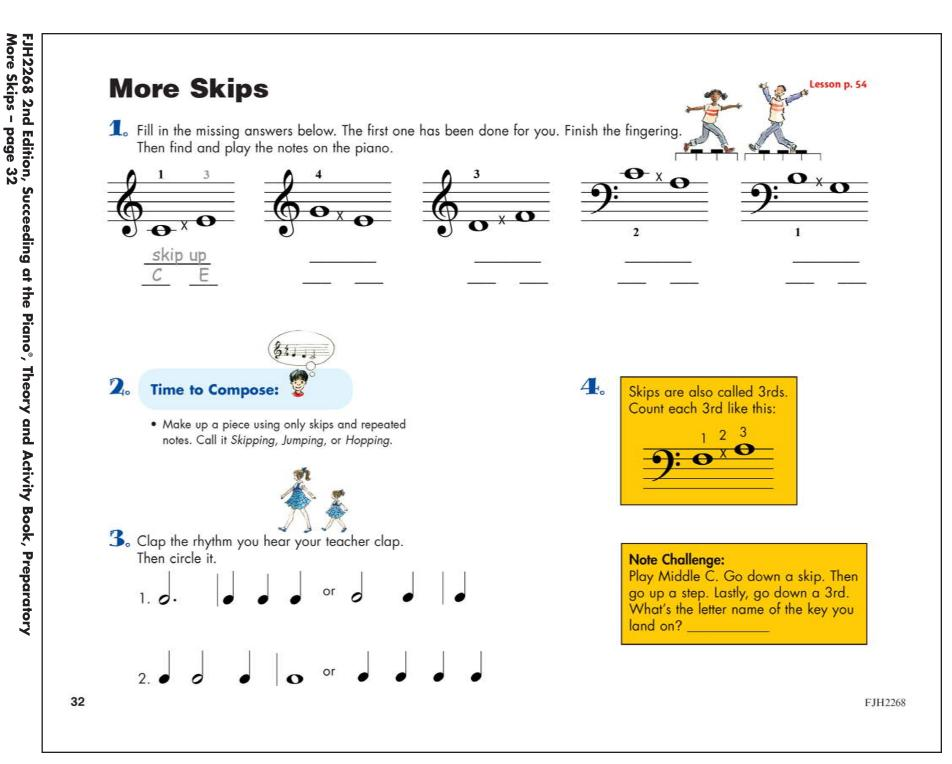
(14)




FJH2266 2nd Edition, Succeeding at the Piano[®], Lesson and Technique Book, Preparatory Winter Breeze – page 47 - page 47

(15)

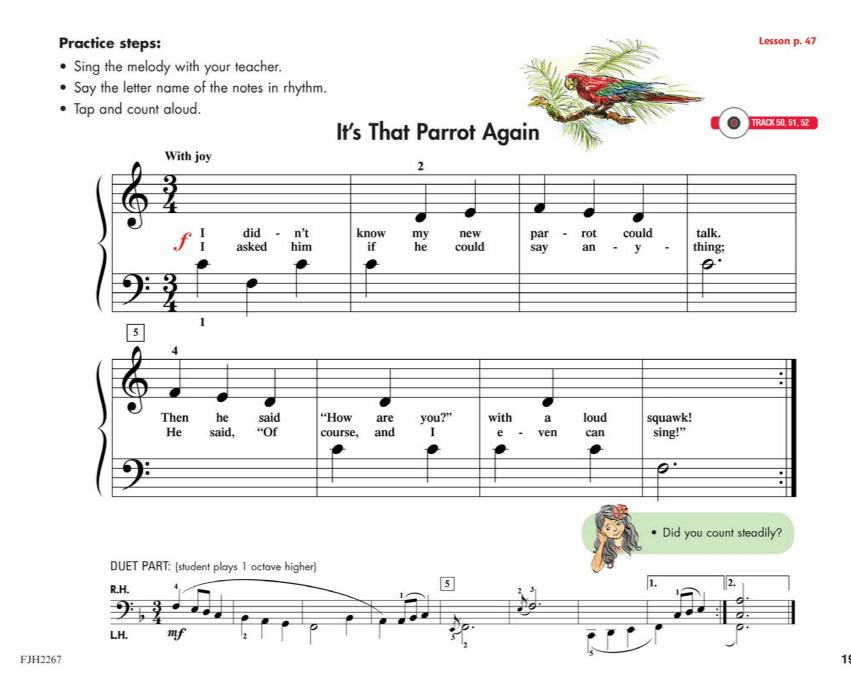
47



(16)



(17)



(18)

19

UNIT 12

26

Practice steps:

- Find and circle the 4 octaves.
- What is the letter name of the note that begins the piece? ____



Lesson p. 63



Lofty Mountains Steadily (3) on (3) on plor - ing! In mead - ow high, a way up can we go ex -1 5 0 Loft - y moun - tains in the sky, it p is nev - er bor ing! 0 DUET PART: (student plays 1 octave higher) 5 R.H. 9 0 P L.H. . ø • . ppmf mf

FJH2267

Practice steps:

• Circle the skips.


0


- Write "S" when you see a slur, and "T" when you see a tie.
- Tap and count aloud.

TRACK 11











DUET PART: (student plays 1 octave higher)



FJH2269 2nd Edition, Succeeding at the Piano[®], Lesson and Technique Book, Grade 1A Mozart and His Sister (Review of Slurs and Ties) – page 14



FJH2269 2nd Edition, Succeeding at the Piano[®], Lesson and Technique Book, Grade 1A Mozart and His Sister (Review of Slurs and Ties) – page 15



FJH2271 2nd Edition, Succeeding at the Piano[®], Theory and Activity Book, Grade 1A Time to Compose and Parrot Play – page 12



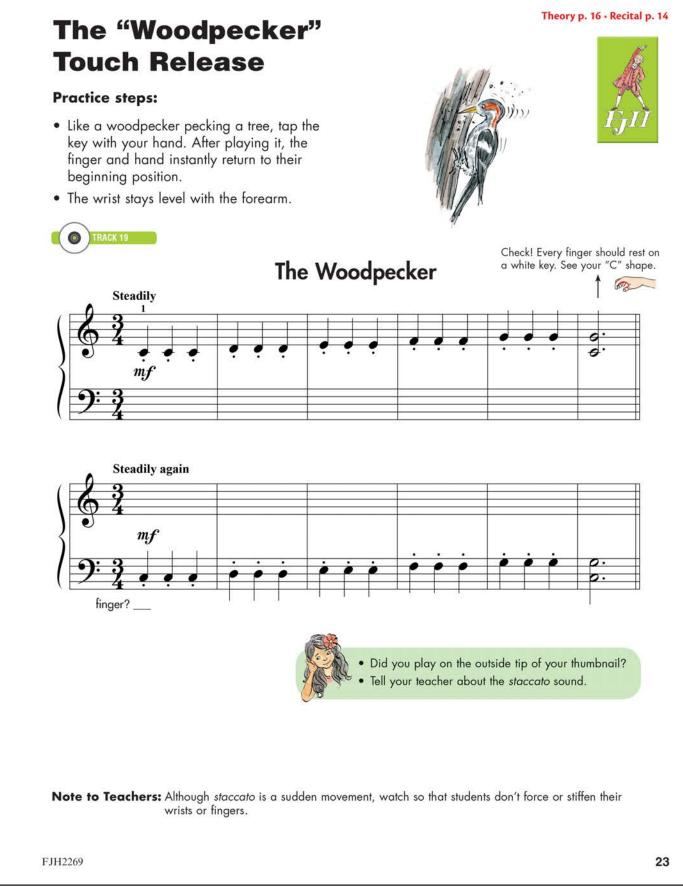
FJH2270 2nd Edition, Succeeding at the Piano°, Recital Book, Grade 1A On My Bike – page 7



FJH2269 2nd Edition, Succeeding at the Piano[®], Lesson and Technique Book, Grade 1A To the Zoo – page 18



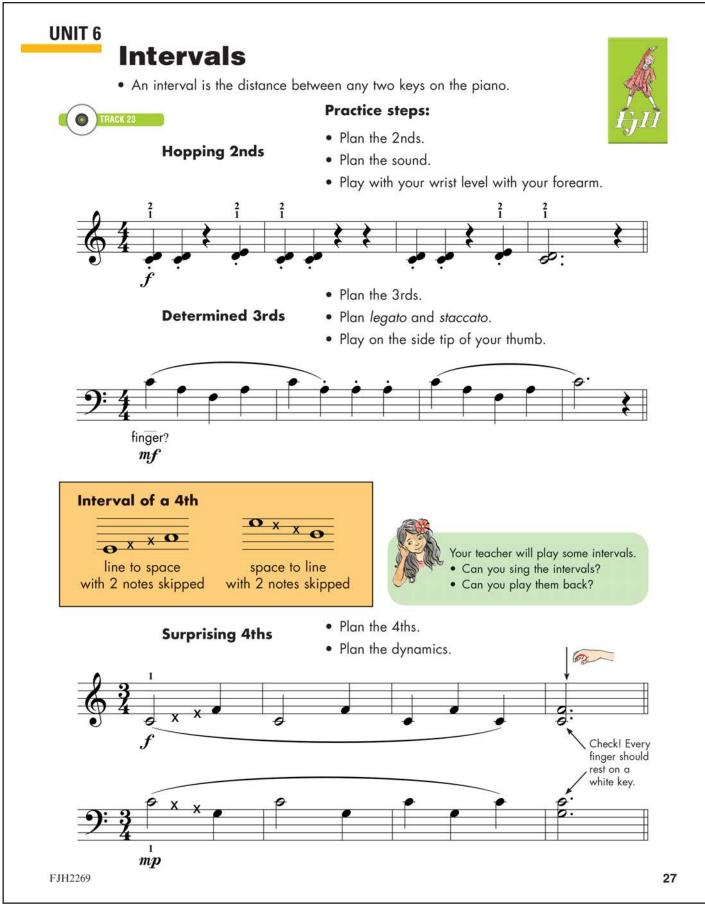
FJH2271 2nd Edition, Succeeding at the Piano[®], Theory and Activity Book, Grade 1A Ear Training and Time to Compose – page 15




FJH2269 2nd Edition, Succeeding at the Piano[®], Lesson and Technique Book, Grade 1A The "Woodpecker" Touch Release – page 23



FJH2269 2nd Edition, Succeeding at the Piano[®], Lesson and Technique Book, Grade 1A Melody by Haydn – page 25



FJH2269 2nd Edition, Succeeding at the Piano[®], Lesson and Technique Book, Grade 1A 4th Intervals – page 27

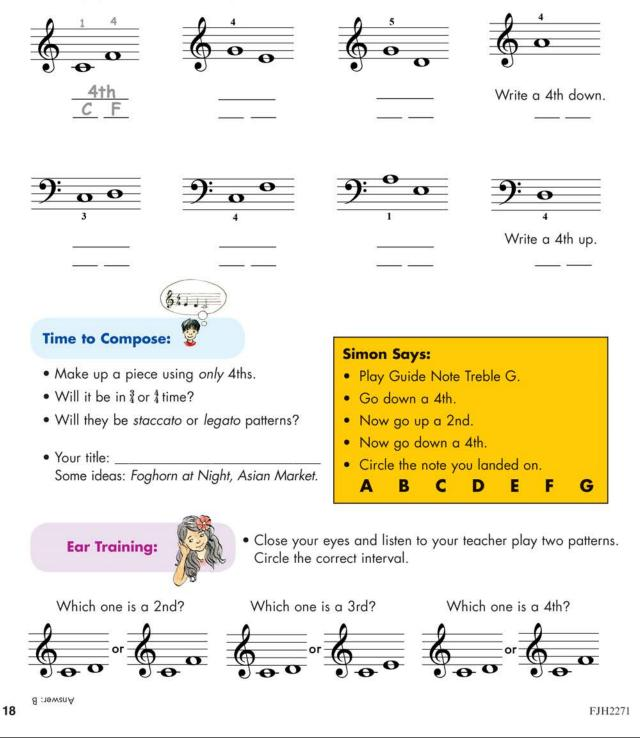


FJH2269 2nd Edition, Succeeding at the Piano[®], Lesson and Technique Book, Grade 1A Evening Mist – page 30

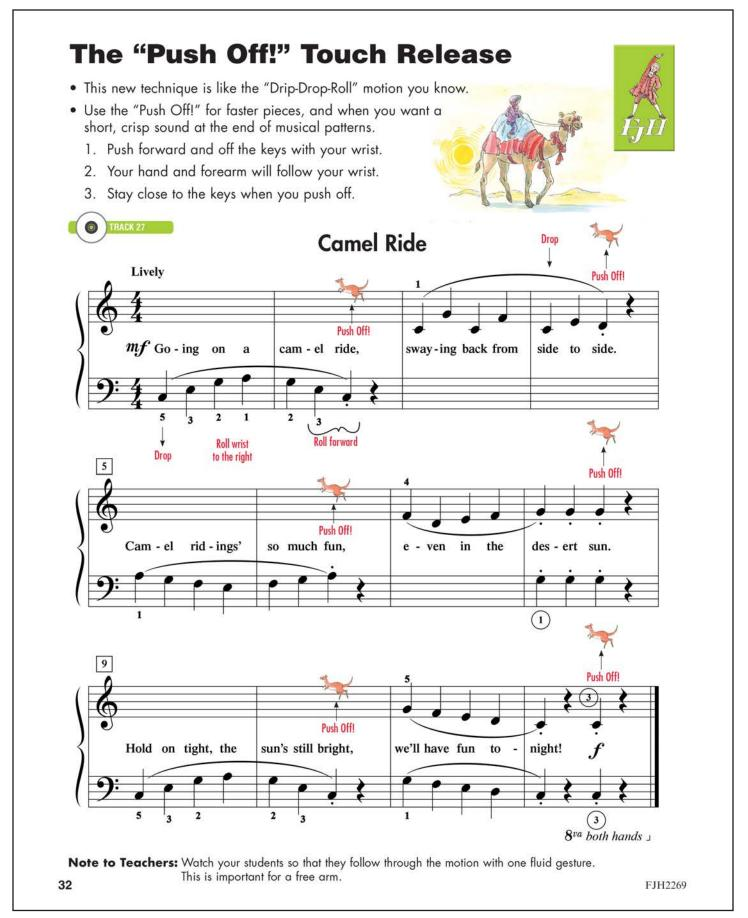
UNIT 6

Lesson p. 28

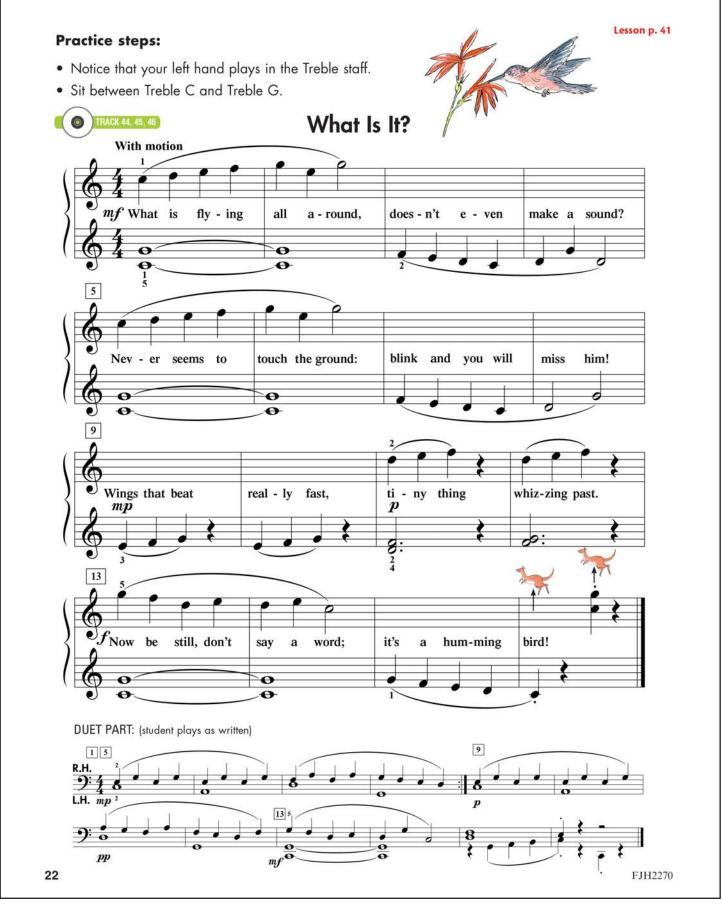
- Fill in the missing answers below. The first one is done for you.
- Finish the fingering.
- Then play the intervals on the piano.




FJH2271 2nd Edition, Succeeding at the Piano[®], Theory and Activity Book, Grade 1A Reviewing Notes and Intervals – page 18



FJH2269 2nd Edition, Succeeding at the Piano[®], Lesson and Technique Book, Grade 1A The "Push Off" Touch Release – page 32



FJH2270 2nd Edition, Succeeding at the Piano[®], Recital Book, Grade 1A What Is It? – page 22

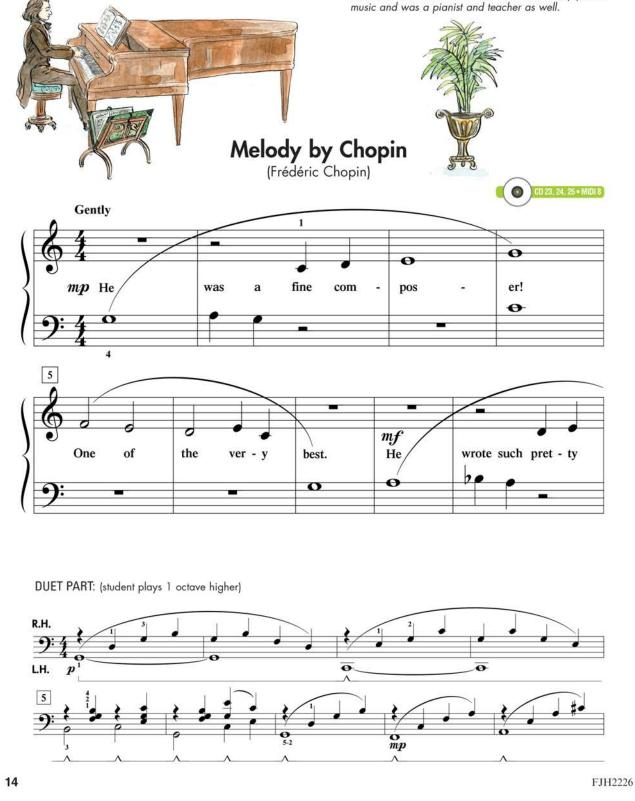


FJH2226 The All-In-One Approach to Succeeding at the Piano®, Grade 1B Review of Guide Notes and Intervals – page 4


Practice step:

• Circle the only flat in the piece.

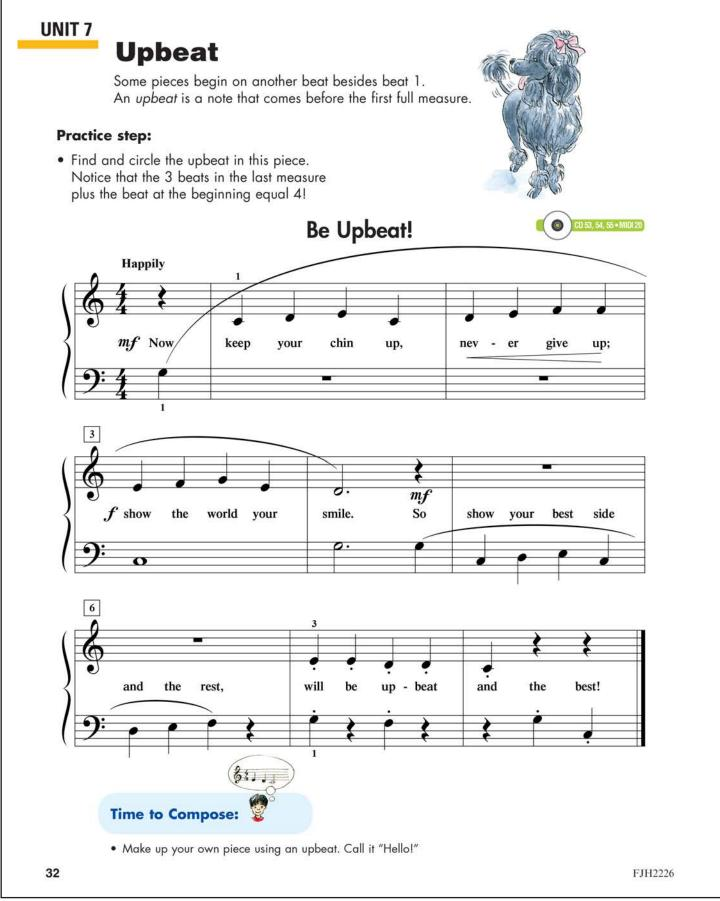
Frédéric Chopin (1810-1849) is one of the most famous composers of all time. He grew up in Poland, but spent most of his life in Paris, France. He wrote mostly piano music and was a pianist and teacher as well.



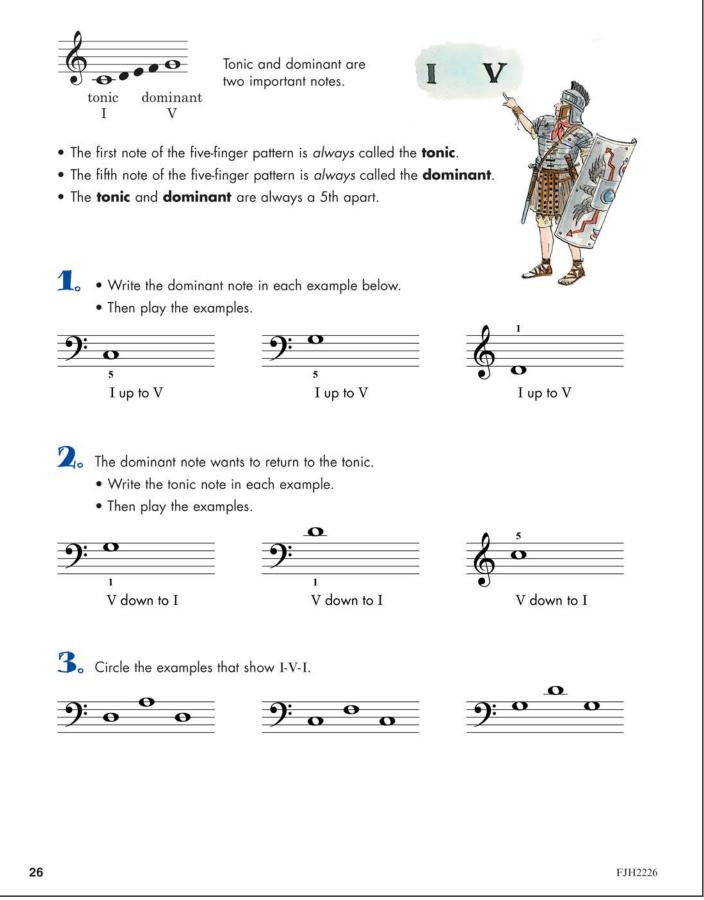
FJH2226 The All-In-One Approach to Succeeding at the Piano°, Grade 1B Melody by Chopin – page 14



FJH2226 The All-In-One Approach to Succeeding at the Piano°, Grade 1B Melody by Chopin – page 15



FJH2226 The All-In-One Approach to Succeeding at the Piano®, Grade 1B Review of Guide Notes and Intervals – page 32

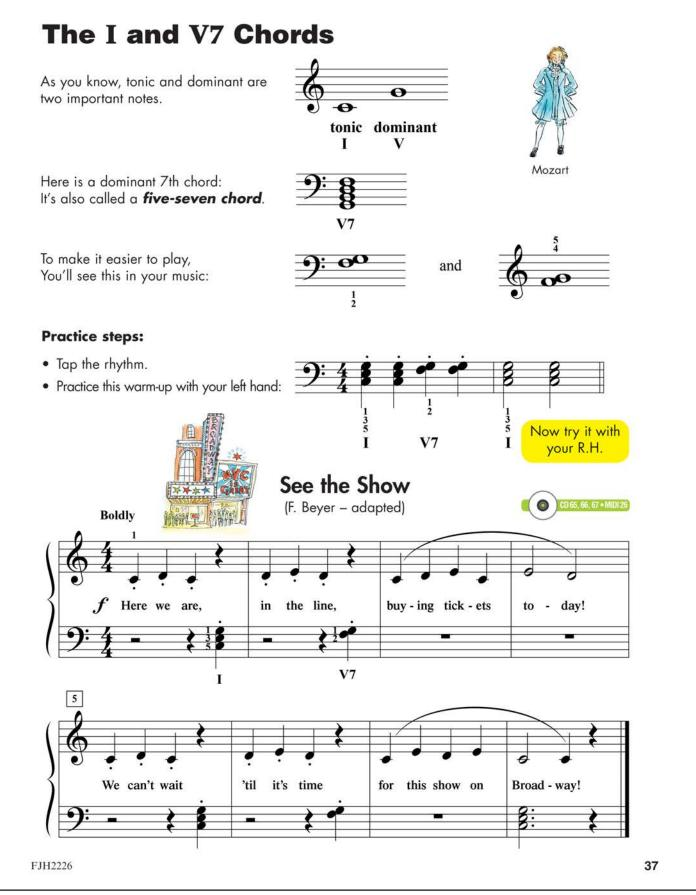


FJH2226 The All-In-One Approach to Succeeding at the Piano®, Grade 1B Tonic and Dominant – page 26

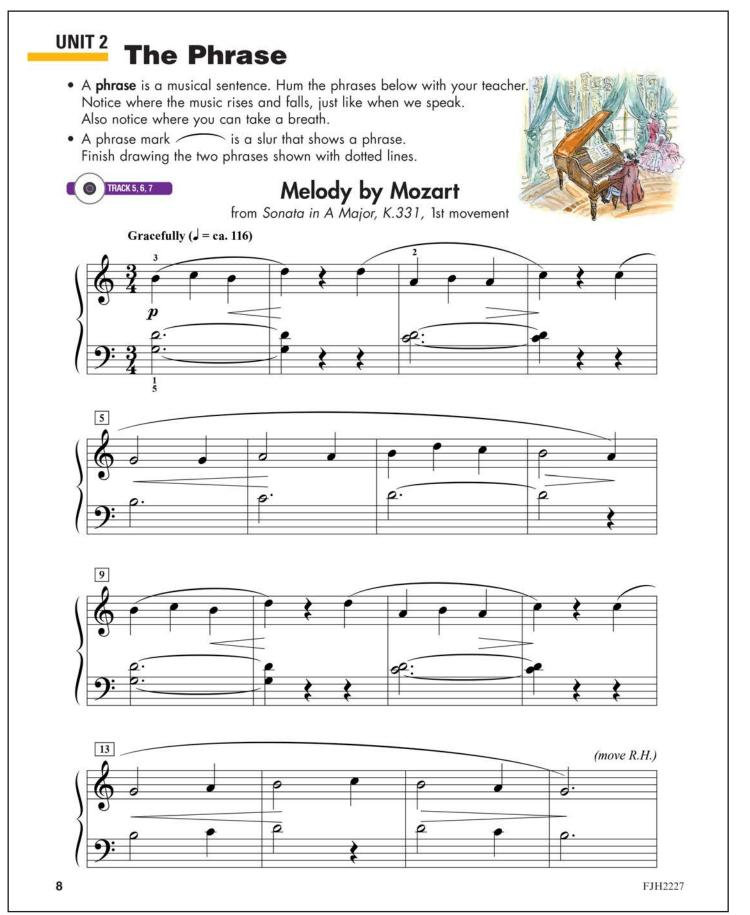
Practice steps:



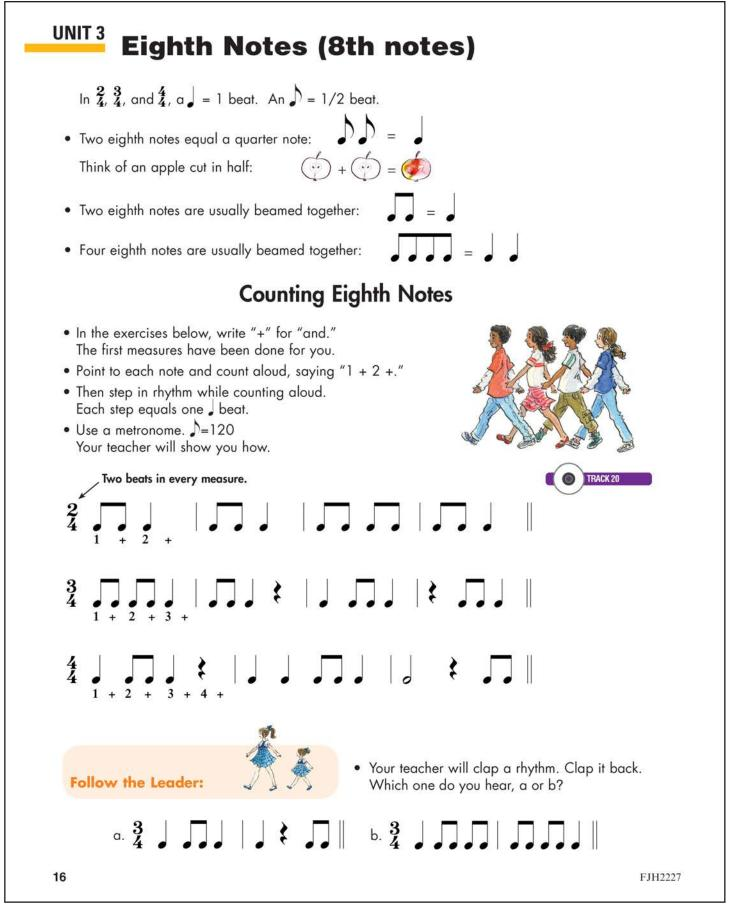
FJH2226 The All-In-One Approach to Succeeding at the Piano[®], Grade 1B The Thunderstorm and I and V7 chords in C major – page 36




FJH2226 The All-In-One Approach to Succeeding at the Piano[®], Grade 1B The Thunderstorm and I and V7 chords in C major – page 37




FJH2227 The All-In-One Approach to Succeeding at the Piano°, Grade 2A Melody by Mozart – page 8



FJH2227 The All-In-One Approach to Succeeding at the Piano[®], Grade 2A Counting Eighth Notes – page 16




FJH2227 The All-In-One Approach to Succeeding at the Piano°, Grade 2A The Wizard in the Tower (natural signs) – page 14



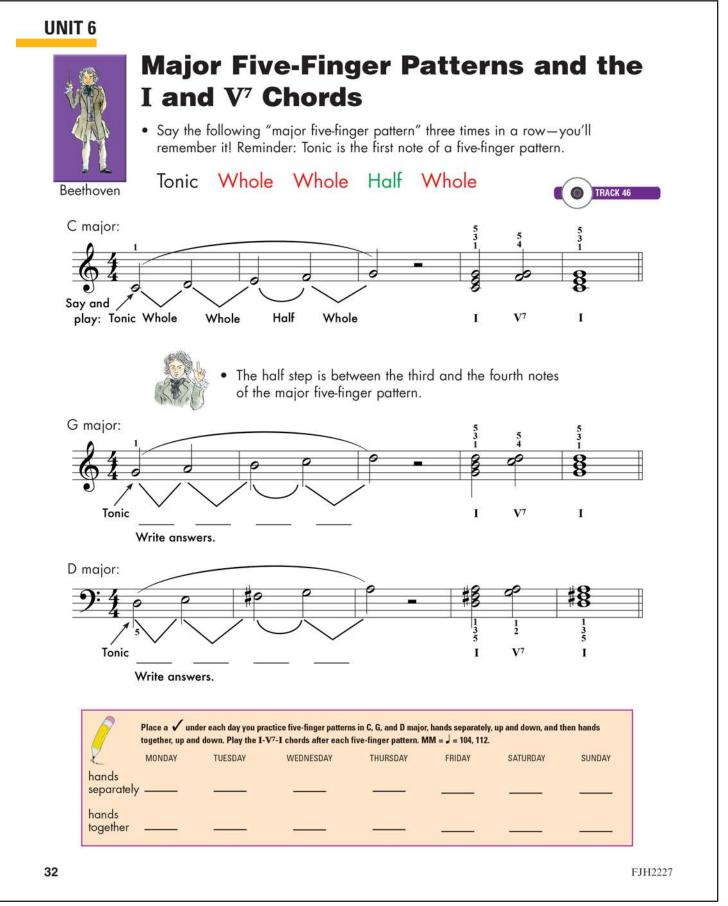
FJH2227 The All-In-One Approach to Succeeding at the Piano[®], Grade 2A The Wizard in the Tower (natural signs) – page 15




FJH2227 The All-In-One Approach to Succeeding at the Piano[®], Grade 2A The Big Bass Drum – page 28




FJH2227 The All-In-One Approach to Succeeding at the Piano°, Grade 2A The Big Bass Drum – page 29



FJH2227 The All-In-One Approach to Succeeding at the Piano°, Grade 2A The Five Finger Patterns – page 32



FJH2227 The All-In-One Approach to Succeeding at the Piano°, Grade 2A King Tut – page 34



FJH2227 The All-In-One Approach to Succeeding at the Piano[®], Grade 2A Ear Training – page 19